Status of the Calibration System

Francis Froborg

University of Zurich

Collaboration Meeting 16 June 2009





Geometry

- Ta absorber with r = 29mm and h = 60mm
- Capsule made of stainless steel
- Holder made of stainless steel and Co.
- Hook analog to the one for the detectors

Tests

- 20 thermal cycles with LN
- 2 slow immersion tests
- \Rightarrow No problems so far!



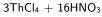
Production




17/03/2009: 20kBq ²²⁸ThCl₄ solution delivered to PSI 30/03/2009: Source preparation

06/04/2009: Encapsulation & certification: Eckert & Ziegler

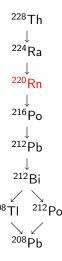
04/05/2009: Source arrived in Zurich lab







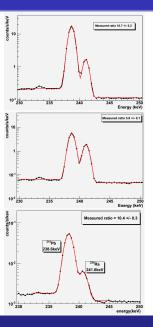
Equilibrium of Decay Chain



Chain breaks because of evaporating ²²⁰Rn

²²⁴Ra/²¹²Pb

- Published Value: 43.5/4.1 = 10.6
- ullet Ratio before treatment: 10.7 ± 0.2
- ullet \sim 1h after treatment: 3.0 \pm 0.1
- ullet \sim 2 month after treatment: 10.4 ± 0.3



Activity

PSI

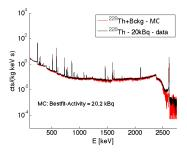
- Comparison of ²²⁴Ra peak before and after treatment
- Activity: A ≃ 17kBq

UZH

- Comparison of MCS with UZH measurements
- Activity: $A = 20.2 \pm 1.0 kBq$

Gator

- Started measurements
- Analysis ongoing



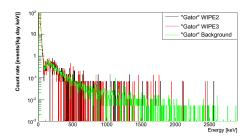
Background Wipe Test

Test Contamination of Capsule

- Wipe + Ethanol @ empty capsule
- Wipe + Ethanol @ capsule with ²²⁸Th
- ullet Capsule + 228 Th folded into filter paper immersed in LN for couple of min

Results

Upper limit from ^{208}TI line: A < 0.5 mBq



Background

Neutrons

Th228 n measurement with He3 Detector

✓ He3 tube
 D: 5cm , L: 30cm (20 working).

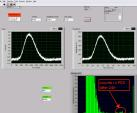
Gas Mix: CO₂:Ar:³He = 91:1520:2950 (Torr)

13/06/09

✓ PE neutron moderator cylinder D: 30cm, L: 75cm;

Electronics & DAQ HV (~2000volts), pre-amp., amp, scope and Labview MCA



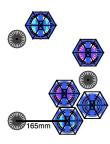


expected live time required to detect signal 5σ above BG (from internal α and ambient n):

~ 20 days

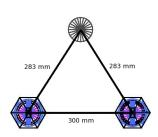
SERENA FATTORI (XENON Collaboration) - GIANIVARCO BRUNO (LVD Collaboration)

Final Lock



Max distance source-det: 165mm # sources: 3

Comm Lock



Distance source-det: 283mm # sources: 1

Mockup Source Monte Carlos

Optimal Source Position

Parameters

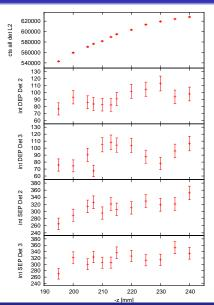
- ANG 2 (108mm), ANG 4 (101mm), RG 1 (84mm)
- ANG 5 (106mm), ANG 3 (94mm), RG 2 (85mm)
- 5e7 ²²⁸Th decays per simulation

Analysis

- Analyze each detector seperately
- Fit Gaussian above lin. bgrd to SEP & DEP
- Integration over 3σ region

Results

- Positions ~ 20mm lower than final lock
- Further investigation needed



Source Strength

Final	9e7						CLock
# Events	1637	1073	253	732	1101	1476	# Events
SEP	4.4	4.5		3.4		3.3	
# Events	575	375	68	211	341	444	# Events
DEP	2.1	2.1	1.1	1.3	1.3	1.3	DEP

Parameters

- Integral over 3σ region around SEP & DEP

First Results

Significantly lower statistics in detectors (Factor \sim 4) Just 1 instead of 3 sources

⇒ In total factor of 12 higher activity and/or longer run time needed!

Investigations

Influence of distance between source & detector

Simulations

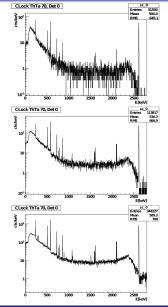
- 1 det string, 1 source on z = -70mm
- 5e6 ²²⁸Th decays
- 3 Simulations:

Dist in comm lock: 270mm
Max dist in final lock: 160mm
As close as possible: 90mm

Results

Events: Factor of \sim 11 between min & max dist

P:B SEP: 4.8 (min dist) and 3.3 (max dist)



Spectrum

²²⁸Th, Comm Lock, 36e7 decays

